

Aurora Medical **Center Summit** Clinical Affiliations Orientation **Handbook**



Site Contact Information for Clinical Affiliations

Pre-Licensure/Undergraduate

Mandy Walter, MSN, RN, NPDA-BC®, WHNP-BC System-Site Nursing Professional Development Specialist, Nursing Education and Professional Development Clinical Affiliations Site Liaison

Email: mandy.walter@aah.org

Post-Licensure/Graduate - RN to BSN, MSN, and DNP

Email: WInursingclinicalaffiliations@aah.org

Table of Contents

Directions to AMC Summit	p. 3
Parking Map	p. 4
Facility Overview	p. 5-6
Wayfinding Maps	p. 7-8
Phone System & Hospital Extensions	p. 9
Quick Reference – Emergency Preparedness	p. 10
Clinical Group Expectations	p. 11-12

Directions to AMC Summit

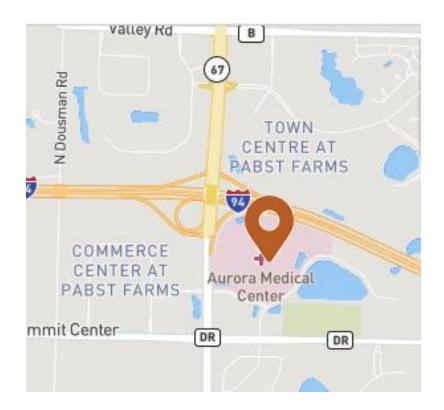
36500 Aurora Drive Summit, WI 53066 (262)434-1000

From the East: take I 94 West, take exit 282, and turn left to go south on WI 67, stay in the far-left lane and take the first left onto Aurora Drive

From the South: take WI 67 North and turn right onto Aurora Drive

From the West: take I 94 East, take exit 282 and turn right to go south on WI 67, and take the first left onto Aurora Drive

From the North: take WI 67 south and turn left onto Aurora Drive









To ensure the safety of our patients and visitors, all entrances except the emergency entrance, will be locked between 10:15 p.m.-6:25 a.m. Monday-Friday, and 8:45 p.m.-06:45 a.m. Saturday-Sunday.

Students and instructors should park in the **BLUE lines** in the parking lot. Yellow lines are for patients and visitors only.

Location overview

Convenience, comfort and world-class care. At Aurora Medical Center – Summit, you'll find state-of-the-art services and expert doctors in an atmosphere designed to promote your healing and overall well-being.

On-site conveniences

Additional on-site conveniences include:

- · ATM machines
- Coffee kiosk at ambulatory entrance
- Daily newspaper machines
- · Escort service
- Family lounges on second, third and fourth floors
- TVs and radios in all patient rooms

- Full kitchens on second and third floors for family use
- · Healing garden
- Mail and flowers delivered to inpatient rooms
- Notary services
- · Retail pharmacies

Vending areas located in main lobby, emergency department and OR. Open 24/7 with a variety of hot and cold food items, beverages, ice cream and snacks.

To learn more about AMC Summit, click on the link below:

Medical Center in Summit Visitor Information | Aurora Health Care

AURORA MEDICAL CENTER – SUMMIT

117

835 **PHYSICIANS**

SPECIALTIES

407 **NURSES**

PART OF A TOP 3 NOT-FOR-PROFIT HEALTH SYSTEM

Aurora Medical Center - Summit features the most advanced diagnostic and treatment technologies available. A nationally recognized health care provider, we offer a wide range of medical specialties in a culturally affirming and compassionate way to help all people live well.

NATIONALLY RECOGNIZED FOR EXCELLENCE



U.S. News & World Report Top Hospital for Rehabilitation, Best **Hospital for Maternity Care**



CLINICAL EXPERTISE AND SPECIALTIES

High-Quality Emergency & Trauma Services

Level II Trauma Center accredited by the American College of Surgeons offering the highest level of trauma care in the Waukesha County area and beyond

Bariatric Surgery

Nationally accredited program offering weight management Stroke Care solutions, nutrition counseling, minimally invasive surgical options and post weight loss reconstructive surgery

Advanced Robotics

Urology, gynecology, thoracic and general surgery as well as minimally invasive spine surgery

Cancer Center

Accredited by the Commission on Cancer with access to the latest research, techniques and trials

Brain & Spine Center

Home to a team of board-certified neurosurgeons and staff with neurosurgeon trauma care and a reputation for neurosurgeon trauma care, surgical excellence, innovation and collaborative, individualized care

Primary Stroke Center as certified by DNV GL for the comprehensive treatment of stroke patients with an eight-bed inpatient rehab unit

Women's Services

Comprehensive services including OB/GYN and Level II NICU. Breast Center of Excellence. Advanced imaging including 3D tomosynthesis, breast ultrasound, breast MRI and stereotactic breast biopsy

CARING FOR OUR COMMUNITIES



Community free clinics

Supporting free community health centers that care for the underserved

Behavioral health

Addressing behavioral health needs through support services in Waukesha County



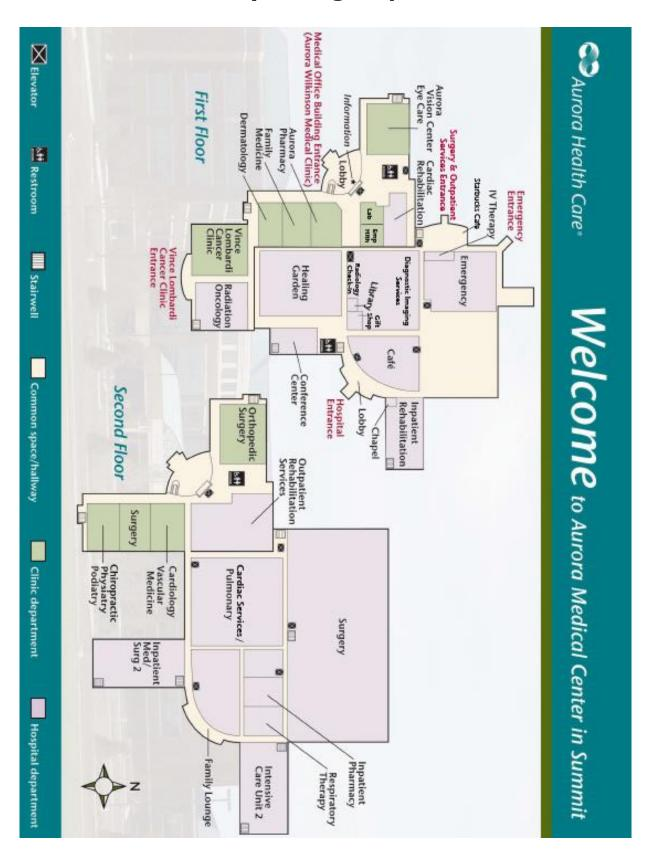
Supporting others

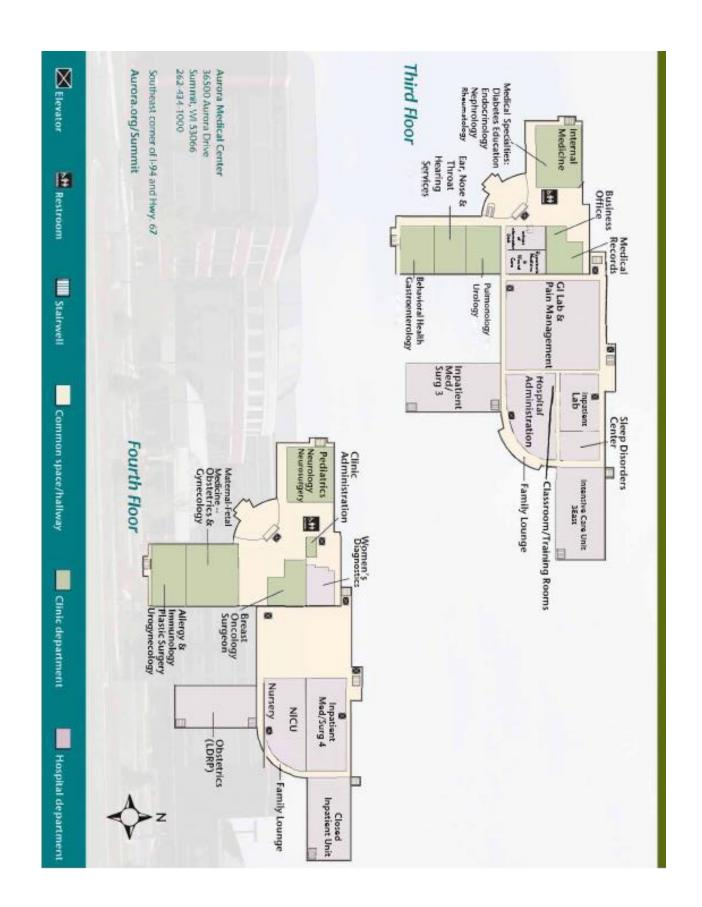
Providing educational opportunities for future health care professionals and community partners

36500 Aurora Dr., Summit, WI 53066 | aurora.org/summit | 262-434-1000



Wayfinding Maps





Alcatel Telephone System Quick Reference Guide



To activate the Medical Emergency system: Dial 7120-5911

The telephone number for **Aurora Medical Center Summit** is (262) 434-1000 If you know the extension, it may be **direct-dialed** at 262-434-(extension number) To Make an **Internal Call**: Dial the 8-digit extension, start with 7120-To Make an **External Call**: Dial 9 for an outside line, then the 1 + the number. To connect with the hospital operator: Dial 0

Other Important Extensions

Department	Unit	Extension (7120-)
Medical-Surgical	Inpatient Rehab Program (IRP)	1600
	Med-Surg 2	2800
	Med-Surg 3	3800
	Med-Surg 4	4600
	Med-Surg 4 EAST	4800
Med-Surg Step Down	Med-Surg 3 EAST	3900
Intensive Care	ICU 2	2900
Women's Health	Obstetrics	4700
	Neonatal Intensive Care Unit	4900
Emergency Department	ED	1900
Information Technology		414-647-3520
Inpatient Pharmacy		2500
Lab		3700
Public Safety		1103
Surgical Services	Day Surgery	2480
Vince Lombardi Cancer Center		8800
Wound Care		3200
Cardiac Rehab		1650
Interventional Radiology		1300

activate response system, and additional information on that response. Every unit has a laminated "Quick Reference - Emergency Preparedness" poster. Please refer to this resource on how to respond to emergencies at the site, phone number to call to

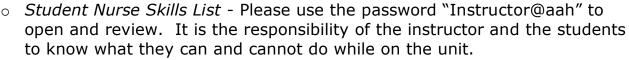
Quick Reference – Emergency Preparedness Aurora Medical Center Su

Res	I→00(CA)	HOOMAN -O	HOOP AND		Internal E External Emer Facilities Operacilities Operacil
MEDICAL EMERGENCY: B.E.R.T. Behavioral Emergency Resjonse Team	MEDICAL EMERGENCY: FIRST RESPONSE TEAM (INTERNAL OR EXTERNAL)	MEDICAL EMERGENCY: STAT TEAM, STEMI, STROKE, TRAUMA, OB, MASS TRANSFUSION PROTOCOL, MALIGNANT HYPERTHERMIA PROTOCOL	MEDICAL EMERGENCY: CARDIAC ARREST ADULT, CARDIAC ARREST PEDIATRIC, CARDIAC ARREST NICU	PROBLEM	Internal Emergency Number: Ext. 7120-5911 External Emergency Number: 262.434.5911 Facilities Operations Emergency: 414.315.4881 Facilities Operations Request: Enter a Service Request
Called for escalating behaviors that could lead to physical violence or unsafe condition for patient or teammate.	Outpatients/Visitor/Team members. A change in condition situation requiring the response of a team of designated clinicians.	A patient condition or situation requiring the response of a team of designated clinicians & resources	Inpatient. A potentially life-threatening situation requiring the response of a team of designated clinicians.	DESCRIPTION	xt. 7120-5911 911 5.4881 ervice Request
Protect/defend yourself and call 7120-5911 to request the B.E.R.T. Team	Call Ext. 7120-5911 to initiate overhead announcement and activate the response team.	Call Ext. 7120-5911 to activate the response team	Call Ext. 7120-5911 to initiate overhead announcement and activate the response team.	INITIAL RESPONSE	Public Safety – Emergency: Ext. 7120- Public Safety – Non-Urgent: Ext. 7120-1103 Incident Command Center (Admin Board Ro Team Member Information Hotline: 262.434
If safe to do so: attempt to verbally de-escalate the situation.	Keep the person calm. Implement specified alert responses and notifications.	Keep the person calm. Check the pulse and breathing. Initiate interventions if necessary, by qualified staff.	Keep the person calm. Check the pulse and breathing. Initiate CPR if necessary, by qualified staff.	SECONDARY RESPONSE	Public Safety – Emergency: Ext. 7120-9911 Public Safety – Non-Urgent: Ext. 7120-1103 Incident Command Center (Admin Board Room 3rd Floor): Ext. 7120-1238 Team Member Information Hotline: 262.434.3434
Return to normal duties as directed upon All Clear Document as appropriate.	Return to normal duties as directed upon All Clear	Return to normal duties as directed upon All Clear	Return to normal duties as directed upon All Clear	FOLLOW-UP	d Floor): Ext. 7120-1238

Clinical Group Expectations

Resources:

- The Clinical Affiliations student website is the source of truth and resources -Nursing & MA Student Clinical Placement | Aurora Health Care
 - MW Region Student Undergraduate Nurse and Student Nursing Assistant Policy – also available to view in Policy Tech.
 - NOTE: Students are only allowed to pass medications with their clinical instructors. This is in our policy. If a teammate offers, politely thank them but decline. Students can observe an RN during medication administration, but teammates are not to co-sign medications with clinical group nursing students.



 Nursing Hub – click on the purple stethoscope icon, shown here, on any computer desktop for nursing resources

Student/Instructor Parking & Entrance into the Hospital:

- All students and instructors are to park in the **BLUE lines** in the parking lots.
- Review page 4 for a map of parking lots and entrances.

Identification Badge:

- Picture ID with appropriate security access will be issued to the instructor before or on the first clinical day by the Clinical Affiliations site liaison. These can be picked up in public safety, and access will start on the first date of clinical. All badges must be returned to public safety or the site liaison on the last clinical day.
- Students are to always wear their school ID student badge above their waist in a visible location.

Off-Unit Experiences:

- Off-unit experiences are not a guaranteed part of the inpatient clinical program with the instructor. These experiences are offered as a supplement to the clinical time spent on the unit.
- These experiences will be scheduled *ONLY* through the clinical affiliations site liaison. With the changing nature of health care and to protect both patients and students, there may be times when these experiences may be limited or suspended. Every effort is made to allow students 1-2 off-unit experiences during their clinical rotation at Summit.
- If a student's assigned patient goes to another department for a procedure, such as a radiology test, the student may follow the patient if the patient and receiving department consent.
- If a student, group, or instructor is seeking out off-unit experiences without the support of the site liaison, that clinical group will not be allowed off-unit experiences during that rotation. This includes emailing, calling, or stopping by



the department.

Off-unit experiences are observation ONLY.

Health Insurance Portability & Accountability Act (HIPAA) & Confidentiality

- Ensure that all patient-specific information is kept private and confidential; this
 includes during pre-and post-conferences. These conversations should not occur in
 the hallways or open areas where the public is present. Please have these
 discussions in a conference room. Reserve a conference room with the site liaison
 if needed.
- Do not make copies or print from the medical record.

Access to the Electronic Medical Record (EPIC)

- A network user ID (Network ID/AAH ID) is required to access the EPIC application.
- Access will be coordinated by the Clinical Affiliations System Coordinator and the school as appropriate, and instructions will be provided to the school.
- For access issues, please call IT first: (414) 647-3520
- Instructors are responsible for co-signing their students' documentation. Please refer to the student website for resources on co-signing.

Expectations When on the Unit:

- No cell phones on the units for students or instructors. These are to stay in your backpack in the breakroom or your vehicle.
- No students in the dictation room this space is reserved for our providers so that they can document and write orders.
- Computer space is limited in the nurse's station. Please save this area for the teammates on the unit. Plan to chart all assessments, medications, etc., while in the patient's room.
- Please be aware of the volume and content of your conversations in public spaces, especially on the units – you represent your school and our facility.
- The instructor must check in with the charge RN before the start of the clinical to review patients and choose appropriate assignments. Please fill out the Clinical Group Communication Tool on the unit. This helps with communication with the team you will be working with (i.e., tasks you can do independently, tasks that must be performed with the faculty, or tasks you are NOT permitted to do, etc.).
- When you are not actively caring for patients, please ask the RNs and CNAs how you can help answer call lights, round, visit with patients, etc.
- When in doubt, look up the Policy and Procedure on the Nursing Hub; see "Resources" above.
- Handwashing do it! Please follow our guidelines for the patient's safety and your own! There are secret shoppers on site conducting hand hygiene audits. If you or your group is found to be out of compliance with handwashing, this can impact the ability to complete your clinical hours at the site.
- Conferencing between instructors and students should take place outside of the unit. Breakrooms offer limited space and privacy. Please reserve pre- and postconference rooms with the clinical site liaison.